

JYOTHI ENGINEERING COLLEGE

Index Sheet for 1.4.2

Feedback process of the Institution may be classified as follows:

Options:

- A. Feedback collected, analysed and action taken and feedback available on website
- B. Feedback collected, analysed and action has been taken
- C. Feedback collected and analysed
- D. Feedback collected
- E. Feedback not collected

Response: B. Feedback collected, analysed and action has been taken .

Feedback Analysis and Report from different Stake holder

Sl no	Stake Holders feedback Analysis report	Page No
1	Student	2-4
2	Faculty	5-7
3	Alumini	8-10
4	Employer	11-13



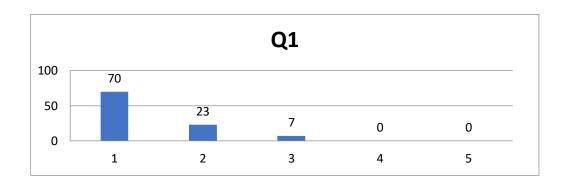


Student feedback analysis

Academic Year 2019-2020

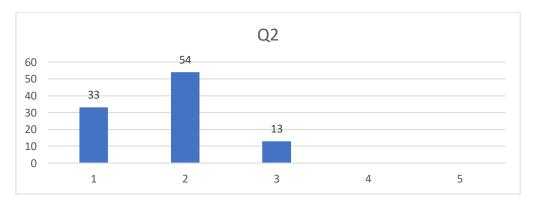
1. How do you rate the syllabus of the courses in relation to the competencies expected out of the course

Excellent	Very good	Good	Average	poor
38	12	4	0	0



2. How do you rate the allocation of the credits to the courses?

Excellent	Very good	Good	Average	poor
18	29	7	0	0

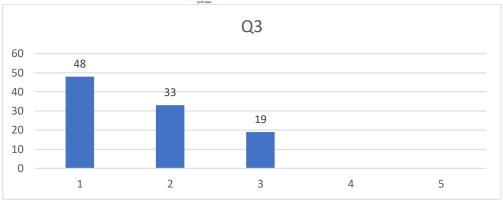


3. How do you rate the electives offered in relation to the technological advancements?

Excellent	Very good	Good	Average	poor
26	18	10	0	0

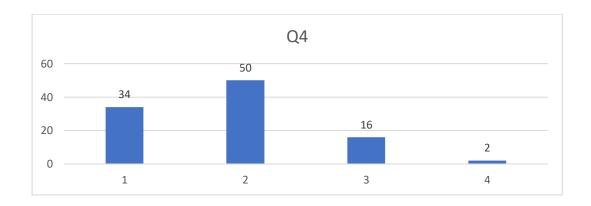






4. How do you rate the percentage of course having laboratory components?

Excellent	Very good	Good	Average	poor
18	27	8	1	0

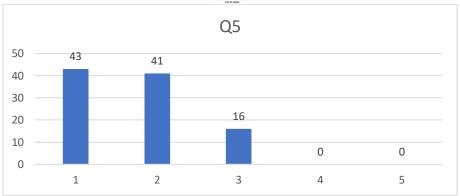


5. How do you rate the syllabus for the implementation in projects?

Excellent	Very good	Good	Average	poor
23	22	9	0	0







REPORT ON STUDENT FEEDBACK ANALYSIS

ACADEMIC YEAR 2019-2020

1. How do you rate the syllabus of the courses in relation to the competencies expected out of the course?

From the analysis report, it was observed that 70% of the students feel that the syllabus of the courses in relation to the competencies expected out of the course as excellent. 23% have the opinion as very good and 7% have opinion as good.

2. How do you rate the allocation of the credits to the courses?

33% of the students' rate the allocation of the credits to the courses as excellent. 54% rate it as very good and 13% rate as good.

3. How do you rate the electives offered in relation to the technological advancements?

48% of the students rate the electives offered in relation to the technological advancements as excellent. 33% rate as very good and 19% rate it as good.

4. How do you rate the percentage of course having laboratory components?

34% of the students have rated excellent for the percentage of course having laboratory components, 50% have rated as very good, 16% have rated as good and 2% have rated as average.

5. How do you rate the syllabus for the implementation in projects?

43% of the students have observed that the syllabus is excellent for the implementation in projects, 41% feel it as very good and 16% feel it as good.

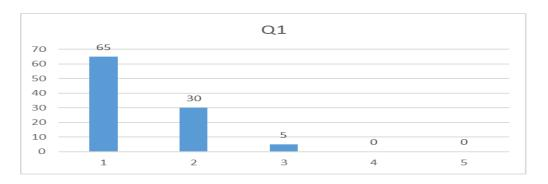




Faculty feedback analysis Academic Year 2019-2020

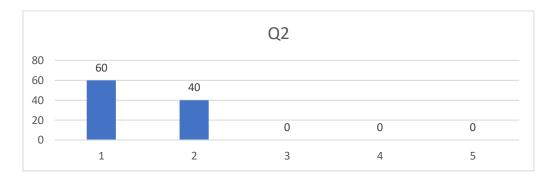
1. Is the curriculum defined in a way to clarify your teaching learning process and what you expect your students to learn

Excellent	Very good	Good	Average	poor
65	30	5	0	0



2. Sufficient reference material and books are available for the topics mentioned in the curriculum?

Excellent	Very good	Good	Average	poor
24	16	0	0	0

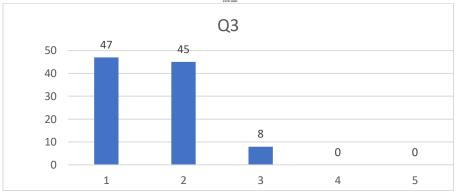


3. The curriculum / course of the subject increased my knowledge and perspective in the subject area.

Excellent	Very good	Good	Average	poor
47	45	8	0	0

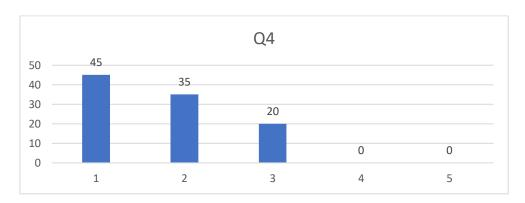






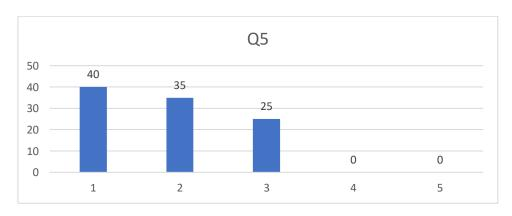
4. Is the timely coverage of curriculum possible in the mentioned number of hours?

Excellent	Very good	Good	Average	poor
18	14	8	0	0



5. Is the curriculum sufficient to bridge the gap between industry standards/current global scenarios and academics?

Excellent	Very good	Good	Average	poor
16	14	10	0	0



REPORT ON FACULTY FEEDBACK ANALYSIS

ACADEMIC YEAR 2019-2020





1. Is the curriculum defined in a way to clarify your teaching learning process and what you expect your students to learn?

From the analysis report, it was observed that majority of the faculty, 65% have an opinion that the curriculum is excellently defined in a way to clarify the teaching learning process and meet the expectations of the students. 30% of the faculty have an opinion that it is very good and 5% have an opinion that it is good.

2. Sufficient reference material and books are available for the topics mentioned in the curriculum?

60% of the faculty have the opinion that excellent reference books are available for the topics mentioned in the curriculum and 40% feel that it is very good.

3. The curriculum/ course of the subject increased my knowledge and perspective in the subject area.

47% of the faculty have an opinion that the curriculum/ course of the subject has increased the knowledge and perspective in the subject area, 45% have opinion that it is very good and 8% feel that it is good.

4. Is the timely coverage of curriculum possible in the mentioned number of hours?

45% of the faculty feel that the curriculum can be excellently covered in the mentioned number of hours. 35% faculty feel that the curriculum could be very well completed and 20% feel it to be possible.

5. Is the curriculum sufficient to bridge the gap between industry standards/current global scenarios and academics?

From the analysis report, it is observed that 40% of the faculty have an opinion that the curriculum is excellent to bridge the gap between industry standards/ current global scenarios. 35% have an opinion as very good and 25% of faculty felt it as good.



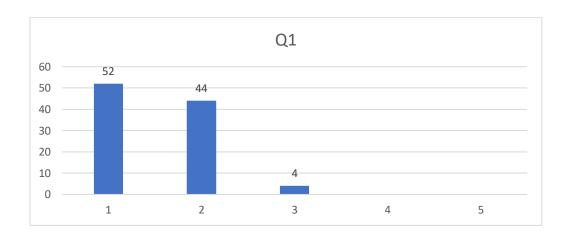


Alumini feedback analysis

2016-2020 Batch

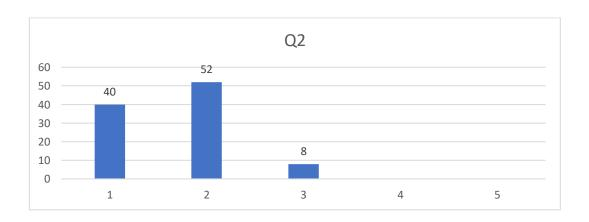
1. How do you rate the learning experience in terms of their relevance to the real life Application

Excellent	Very good	Good	Average	poor
13	11	1	0	0



2. Curriculum is sufficient to make you analyze the engineering problems and its suitable solution.

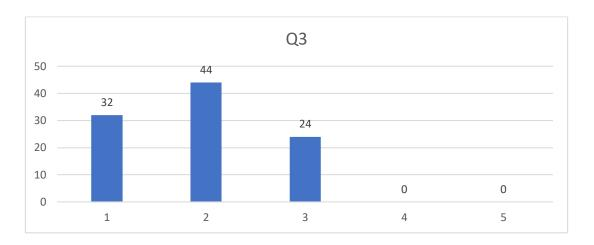
Excellent	Very good	Good	Average	poor
10	13	2	0	0



3. Depth of the course content including project work

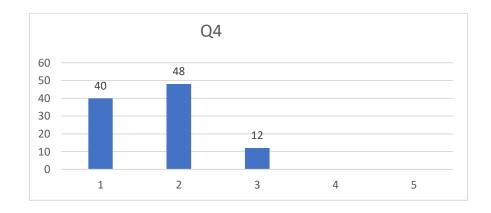
Excellent	Very good	Good	Average	poor
8	11	6	Λ	ACTION DISTRICT
			Total Section	CHARLEST REAL PROPERTY.





4. Ability to link theory to practice.

Excellent	Very good	Good	Average	poor
10	12	3	0	0

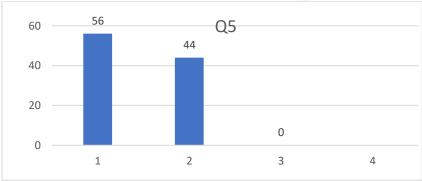


5. Compatibility with industry standards

Excellent	Very good	Good	Average	poor
14	11	0	0	0







REPORT ON ALUMNI FEEDBACK ANALYSIS ACADEMIC YEAR 2019-2020

1. How do you rate the learning experience in terms of their relevance to the real life application

From the analysis report, it was observed that 52% of the alumni feel that the learning experience in terms of their relevance to the real life application as excellent. 44% have the opinion as very good and 4% have opinion as good.

2. Curriculum is sufficient to make you analyze the engineering problems and its suitable solution?

40% of the alumni rate the curriculum is sufficient to make one analyze the engineering problems and its suitable solution as excellent. 52% rate it as very good and 8% rate as good.

3. Depth of the course content including project work

32% of the alumni rate that the depth of the course content including project workas excellent. 44% rate as very good and 24% rate it as good.

4. Ability to link theory to practice.

40% of the alumni have rated excellent for the ability to link theory to practice, 48% have rated as very good and 12% have rated as good.

5. Compatibility with industry standards

56% of the alumni have observed that Compatibility with industry standardsis excellent and 44% feel it as very good.

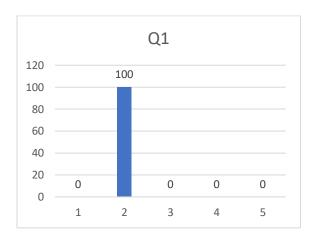




Employer feedback analysis

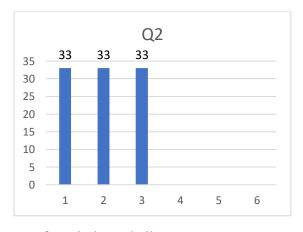
1. Ability to contribute to the goal to the organization

Exc	ellent	Very good	Good	Average	poor
0		3	0	0	0



2. Is the curriculum sufficient to enable students to analyse a given a given problem and identify the necessary solution.

Excellent	Very good	Good	Average	poor
1	1	1	0	0

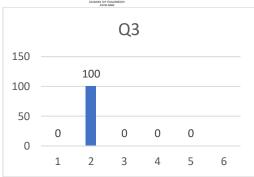


3. Creative in response of workplace challenges

Excellent	Very good	Good	Average	poor
0	3	0	0	0

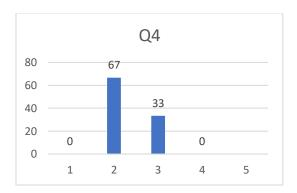






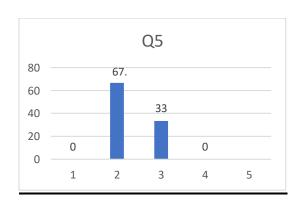
4. Technical knowledge skill

Excellent	Very good	Good	Average	poor
0	2	1	0	0



5. Overall impression about their performance

Excellent	Very good	Good	Average	poor
0	3	0	0	0







REPORT ON EMPLOYER FEEDBACK ANALYSIS

1. How do you rate the ability to contribute to the goal to the organization

From the analysis report, it was observed that 100% of the employer feel that the ability to contribute to the goal to the organization as very good.

2. Is the curriculum sufficient to enable students to analyse a given a given problem and identify the necessary solution?

33% of the employer rate the curriculum is sufficient to enable students to analyse a given a given problem and identify the necessary solution as excellent, 33% rate as very good and 33% rate as good.

3. Creative in response of workplace challenges

100% of the employer rate that they are creative in response of workplace challenges as very good.

4. Technical knowledge skill

67% of the employer have rated very good for the technical knowledge skill and 33% have rated as good.

5. Overall impression about their performance

67% of the employer have observed that overall impression about their performance as very good and 33% rate it as good.

